

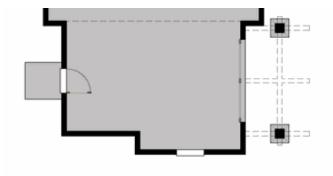
Total Area:	3365 sq. ft.
Garage Area:	840 sq. ft.
Garage Area:	840 sq. ft.
Garage Size:	3
Stories:	2
Bedrooms:	4
Full Baths:	3
Half Baths:	1
Width:	62'-0"
Depth:	98'-0"
Height:	21'-6"
Foundation:	Daylight Basement





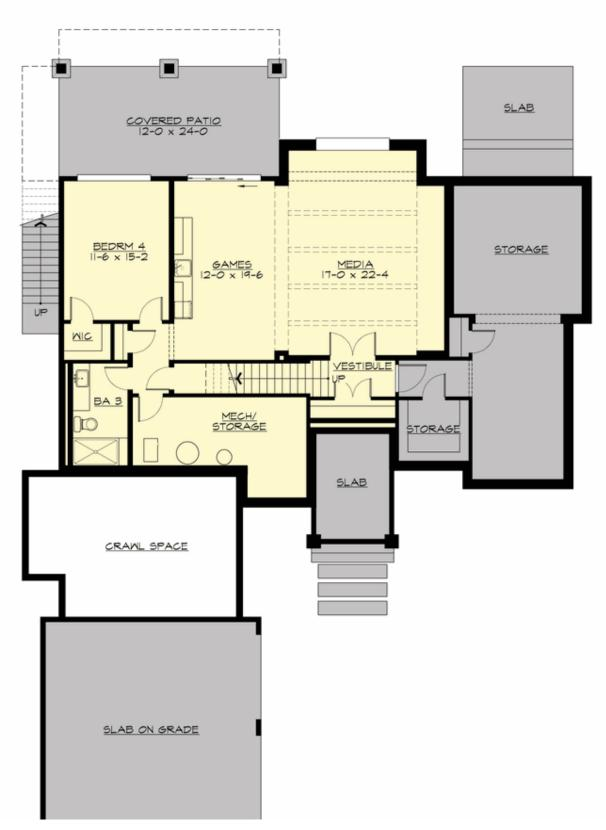
MAIN FLOOR

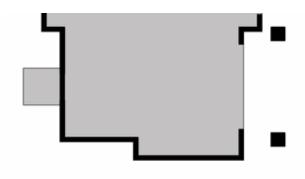






LOWER FLOOR







PLAN DETAILS

Area Summary

Total Area:	3365 sq. ft.
Main Floor:	2230 sq. ft.
Lower Floor:	1135 sq. ft.
Garage Floor:	840 sq. ft.

General Information

Stories:	2
Width:	62'-0"
Depth:	98'-0"
Height:	21'-6"

Architectural Style

Craftsman Lodge Mountain

Number of Rooms

Bedrooms:	4
Full Baths:	3
Half Baths:	1

<u>Garage</u>

Garage Size:	3
Garage Door Location:	Side

Roof Pitches

Primary:	8:12
----------	------

Wall Heights

Main:	9'-0"
Lower:	9'-0"

Foundation Type

Daylight Basement

Roof Framing

Trusses

Floor Load

Live (lbs):	40 PSF
Dead (lbs):	10 PSF

Roof Load

Live (lbs):	25 PSF
Dead (lbs):	15 PSF
Wind:	85 MPH

Design Features

- Bonus Space @ Lower Floor
- Front and Rear Porch
- Great Room
- Laundry Room @ Main Floor
- Master Bedroom @ Main Floor Rear
- Narrow Lot
- New Plan
- Suncadia Collection
- View Lot Rear